CLIENT DESK AN INTRODUCTION



What NJ Client Desk Offers



Our primary measure of Success is 'Customer Satisfaction'

We keep ourselves committed to provide our customers with continuous, long-term improvements and value-additions to..

- (1) Meet their needs in the best possible manner.
- (2) Consistently deliver the best service to them.

NJ Client Desk is a Comprehensive Online Multi Product Account which would help your Client as well as you to view consolidated Investment portfolio information giving the freedom to track their investments and take smart investment decisions.

What NJ Client Desk Offers



Multi - Product Investment Data

Live & at your fingertips

Transactions, Valuations, Maturity Reports

Real time updated information, in just few clicks

Add your Investment details. View as a single Portfolio

Single View for all your Investments (family/ group considation)

Web Based Secure Login

Manage your Portfolio Paperles, Anywhere & Anytime

Comprehensive Reports

Insightful reports that you 'need' to know

Why encourage NJ Client Desk usage



As a Partner

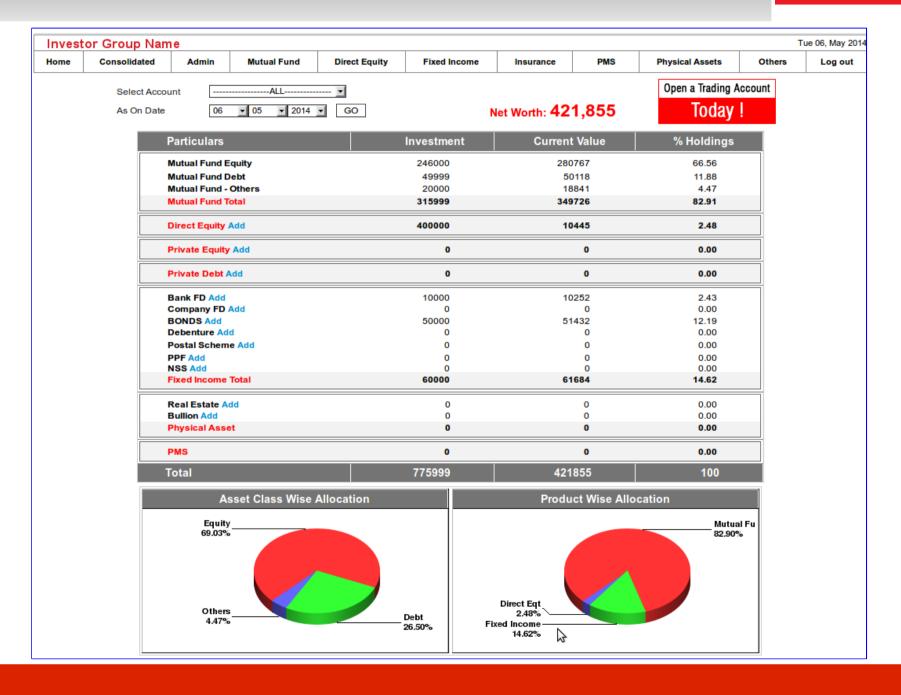
- > Client Desk would help you create a brand /preference for your services among your Clients
- > Would greatly help you in areas like...
 - Client Acquisition
 - Creating Client Loyalty & Retention
 - Business Generation Opportunities
- > The Client Desk is freely available to all your clients. Zero Costing. A great service differentiator

As a Client

- > Strong differentiated offering the quality & scope of the reports is unmatched
- > All your multi-product transactions are automatically uploaded online
- > The value of the Portfolio are updated on a daily basis so that you know the exact worth of your investments
- > Stay Informed, Stay Updated

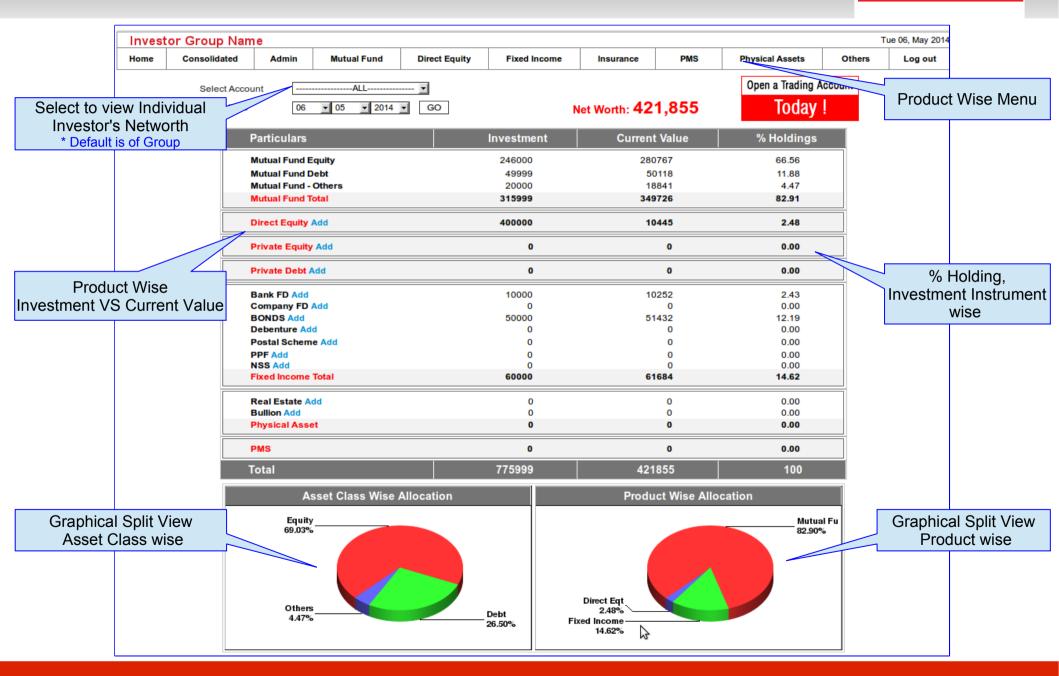
Home Page – Features





Home Page – Features





Main Sections / Tabs



The Client desk widely covers...

- (1) Transactional Reports & utilities to add Non NJ Multiproduct Trxns*
- (2) Maturity Reports, Dividend History, Performace Reports, etc..
- (3) Product Information, Risk Profiling, Downloads
- (4) Account Admin

All these Utilities, Tools, Reports have been grouped according to their Nature & Product accordingly under Tabs as listed...

- Consolidated
- Mutual Fund
- Direct Equity
- Fixed Income
- Insurance
- PMS
- Physical Assets
- Others
- Admin

Consolidated



This section has reports which show overall Insight into your Investments across multi-products..

Net Asset Report : Shows your Net Asset invested across various asset types/

classes

Performance Report : Shows summary performance of your investments in a FY /

Calendar Year / Specific Period

Maturity Report : Shows Maturity details of your investment across Fixed

Income Products

➤ Interest Income Report : Shows interest income generated from investment across

Fixed Income instruments

Profit & Loss Report : Shows details related to Interest, Accrued Interest, Dividend

received & your liability in terms of Short Term & Long Term

Gains

Consolidated

NSS BONDS

Total:



			,																				
								Profit	& Loss	Repo	rt Betv	veen 01-	-04-201	4 and	31-03-2	015							
			Sr No.	Inv	estor Name		Pur Date	Trn Type	N	NAV		Pur Amt.	Div Re	einv.	Sale Date		Sale NAV		No Of Unit	Sal Am		ST Gain.	LT Gain.
			Reliance	Money Manager	Fund - Gr																		
			1	Aı			31-01-14	RED	1	,730.073	36	98,228		-	10-04-1	4	1,761.66	632	56.777	1,	,00,022	1,794	0
			2_	AI			31-01-14	RED	1	730.073	36	73,345		-	29-04-1	4	1,769.49	921	42.394		75,016	1,671	0
		Maturity Report	between (08-05-1995 an	d 08-05-20	114						1,71,573		0						1,	,75,038	3,465	0
No Inv	vestor	Investment Avenue	Trn. Date	Invested Amt Cu	rrent Value M	aturity An	nount Interes	t Rate (%)	Maturity	Date (g	j. CAGR	: 9.56% &	Abs. Reti	urn : 2.0	02%								
			Ban	k FD																			
1 N		HSBC	20-04-2012	50,000	50,000	5	50,000	9	19-04-2			1,00,000		-	15-04-1	_	36.27	_	3,522.367		,27,757		27,757
			Debe	nture							00	25,000 50,000		-	15-04-1 15-04-1	_	36.27 36.27	_	885.897 1,619.695		32,132 58,746		7,132 8,747
1 A		d IDBI Flexibonds 21	27-03-2004	15,000	15,000					10	<i>,</i> 0							701	1,019.093		30,740	U	0,747
2 A		d Gujarat NRE Mineral Resources Ltd	16-02-2012	150,000	150,000							Net	Asset	Repo	rt As Or	1 08-0	5-2014						
			Postal	Scheme		Sr	Investor N	lame	MF	MF	MF	Direct	Private P	rivate	BONDS P	PF NSS	Postal	Phys Ass	et Ba	nk Com	npany [Debento	ıre T
I A		NATIONAL SAVING CERTIFICATE	13-01-1999	10,000	19,560	No			Equity	Debt	Others	Equity	Equity	Debt			Scheme	Real Estate	Bullion	D F	FD '	020	
1 A 2 A 3 A 4 A 5 A 6 A 7 A 3 N 9 N		NATIONAL SAVING CERTIFICATE	24-03-2001	15,000	26,178	1 /	Ashish		280.241	50.143	18.864	1 10,435	0	0	51,432	0 0	0	0	0 10	.252	0		0 42
3 A		NATIONAL SAVING CERTIFICATE	22-02-2002	10,000	17,452	Tota			_	_		10,435	0		51,432	0 0	0	0	0 10.		0		0 42
1 A		NATIONAL SAVING CERTIFICATE	25-03-2003	20,000	32,020	1012	"		200,241	50,145	10,00-	10,433			51,452	ا ا			0 10,	.02			0 72
5 A		NATIONAL SAVING CERTIFICATE	23-03-2004	15,000	24,015	_																	
6 A		NATIONAL SAVING CERTIFICATE	03-07-2006	10,000	16,010	_							Asset (Class	Wise A	locati	on						
7 A		NATIONAL SAVING CERTIFICATE	17-08-2006	10,000	16,010	_																	
B N		NATIONAL SAVING CERTIFICATE	10-02-1999	5,000	9,780																		
) N		NATIONAL SAVING CERTIFICATE	24-03-2001	10,000	17,452						Equity												
0 N	r	MATIONAL CAVING CENTERATE	90.00.9000	40.000	46.500						68.98%												
			Inte	erest Inco	me Rei	oort																	
		bet	tween (01-04-201	3 and 3	1-03-	-2014																
				All Inve	stors																		
	Sr No		Produc	t Name				li	nterest	t)ebt						
	1	Bank Deposits									1,073					2	6.54%						
	2	Company Deposits									0												
	3	Debenture									7,319												
	4	Postal Schemes									0	1											

64,589

Mutual Fund



This section has reports related to Investments in Mutual Funds, done through NJ either through **Physical Mode** or online through **NJ Trading Account** or via **Call & Transact** facility over telephone.

Main Reports..

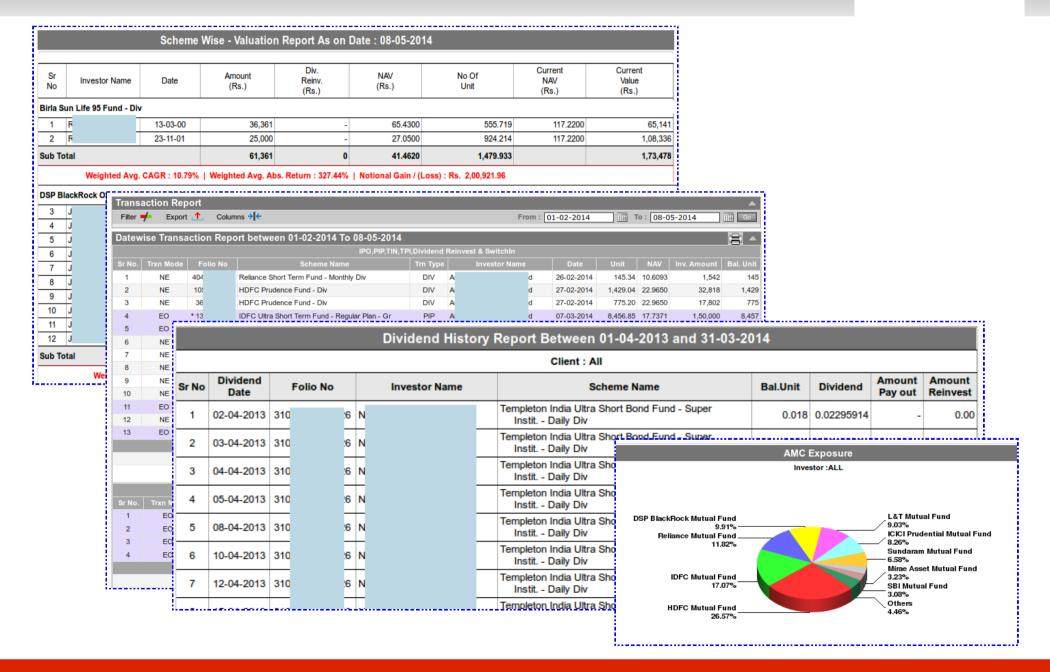
- ➤ Valuation Report
- ➤ ELSS Status Report
- ➤ Transaction Report
- ➤ SIP Valuation Report
- ➤ Your NAV Report
- ➤ Profit & Loss Report
 - P & L report
 - Inflation Cost Index

➤ Other Reports

- AMC Exposure
- Sector Exposure
- Equity Holding
- Debt Holding
- Credit Profile
- Weighted Avg Maturity
- Dividend History

Mutual Fund





Direct Equity



This section has Transaction & Valuation report for direct equity transctions done by Client through NJ

							Pu	rchase Transact	ions												
SrNo \$	DP \$	Investor \$	Trad		Exchan	ge \$	Purchase \$	Scrip code / Symbol	\$	Scrip Nam	ne	\$	Bought Qty	\$	Trade Price	\$	Trade Amoun	+			
	NJ INDIA INVEST PRIVATE LIMITED		20	D	NSE CAS	SH	13-11-2012	ICICIBANK		ICICI Bank Limited				161	1,05	9.20	170,	531.20			
2	NJ INDIA INVEST PRIVATE LIMITED		40	3	NSE CAS	SH	13-11-2012	LT		Larsen & Toubro Limited				106	1,60	7.70	170,	116.20			
	NJ INDIA INVEST PRIVATE LIMITED				BSE CAS	BSE CASH 07-09-2012 590096				GOLDMAN SACHS LIQUID TRADED SCHEME	EXCHANGE			100	1,000	0.00	100,	00.00			
	NJ INDIA INVEST PRIVATE LIMITED		50	6	NSE CAS					GOLDMAN SACHS MUTUA FUND-LIQUIDBEES ETF	AL		10 1,000.00 10,000.00			00.00					
	NJ INDIA INVEST PRIVATE LIMITED	!	76	3	NSE CAS	SH	12-07-2012	TATAPOWER		Tata Power Company Limit	ed			10	100	0.85	1,	008.50			
	NJ INDIA INVEST PRIVATE LIMITED	[] (25	4	NSE CAS	SH	14-06-2012	ICICIBANK		ICICI Bank Limited				10	84	0.00	8,	100.00			
								Tra	ins	action Wise - Di	irect Equi	ity '	Valuati	on	Repo	t As	on :	8-05-20	14		
					Sr.No	DP	Scrip Na	ame	Tr	rade Date & Time	Quantity		rchase Price		rchase nount	Cur.P	rice	Cur.Value	CAGR(%)	Abs. Return(%)	Unrealised Gain / Loss
				-	Niraj R	Chok	si														
SrNo ≑	DP	♦ Investor	a 1	Trad No	1	NJ L	arsen & Toubro	Limited	13-	11-2012 03:54 PM	106	1	,607.70	1	,70,416	1,29	92.75	1,37,032	-13.70	-19.59	-33,385
	NJ INDIA INVEST PRIVATE	. N			2	NJ K	CICI Bank Limit	ed	13-	11-2012 04:13 PM	161	1	,059.20	1	,70,531	1,26	9.60	2,04,406	13.03	19.86	33,874
1	LIMITED NJ INDIA INVEST PRIVATE	С	- 6	67 —	Sub Tot	tal					267			3	,40,947			3,41,437			490
2	LIMITED NJ INDIA INVEST PRIVATE	С	6	67						Weighted	Avg. CAGR	t : -0	0.33% &	Abs.	. Return	: 0.14	%				
3	LIMITED	С	6	67	Grand '	Grand Total 267 3,40,947 3,41										3,41,437			490		
4	4 NJ INDIA INVEST PRIVATE N 6: Overall Portfolio's Weighted Avg. CAGR: -0.33% & Abs. Return: 0.14%										.14%										
										Current \	/alue of vou	r To	tal Inves	tme	ent is `3.	41.437	/-				
					Current Value of your Total Investment is `3,41,437/- 1) Currently off market transfer of shares & corporate actions related to equities are not been considered in this Report, These will be covered soon.																

Fixed Income



This section has investment information related to various Fixed Income Instruments (available options include Company FD, Bond, NCD). For transactions done through NJ, they are automatically visible here.

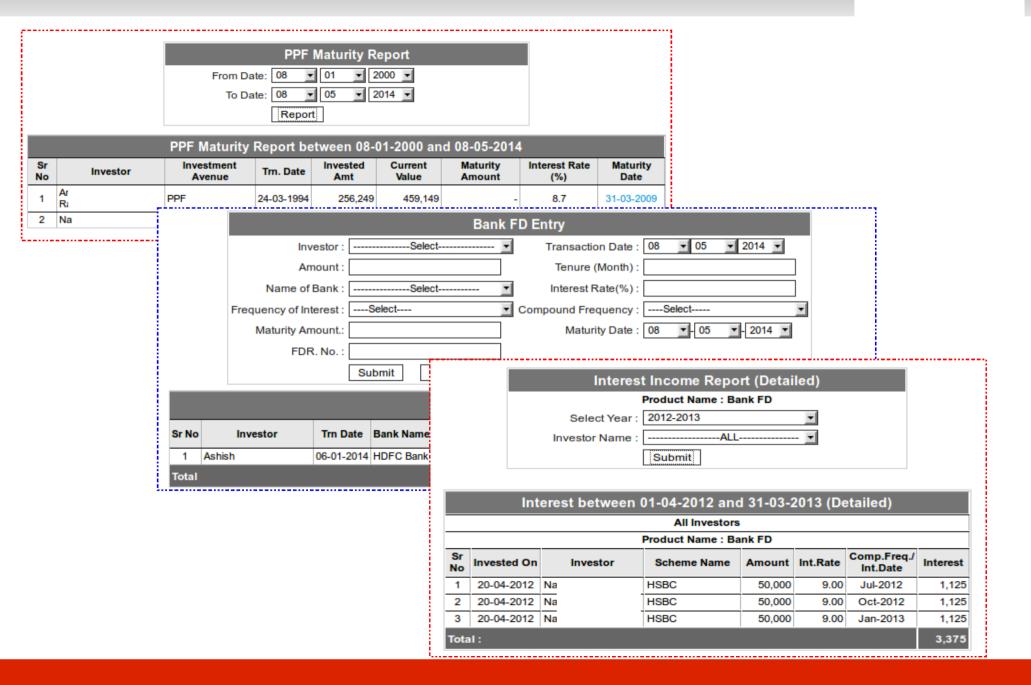
Additionally you can also add/edit any transactions done externally by you & not through NJ. These also would be included in the Valuation, Performance, Income & Maturity reports

- ➤ Transaction Report
- ➤ Interest Income Report
- ➤ Maturity Report
- ➤ Add/ Update Transactions
 - Bank FD
 - Company FD
 - BONDS
 - Debenture
 - Postal Scheme
 - PPF
 - NSS



Fixed Income





Insurance



Under Insurance the Client can access below listed reports from the Client desk containing information related to Insurance purchased. Also accessible is the List of Hospital, Garage, Policy copy & Renewal Notice

Additionaly one can also add/edit any details of other Insurance Products purchased externally & not through NJ. These would be included in Risk Coverage & Premium reminder reports of the Client

- ➤ Policy Detail Report
- ➤ Premium Reminder Report
- ➤ Premium Calender
- ➤ Current Risk Coverage Report
- ➤ Add/Update Transactions
 - Insurance Policy Entry Module

Insurance

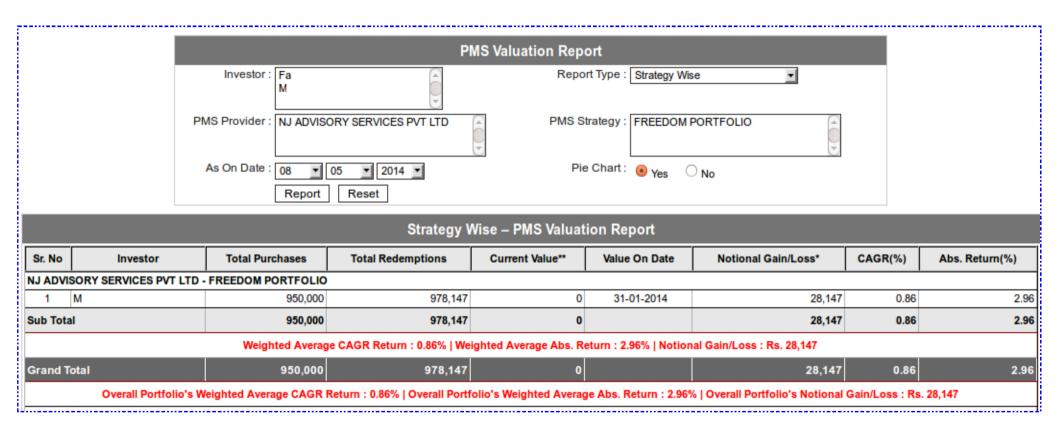


								Policy	Detail Repo	ort as on (08-05-201	4								
Sr No	Source	Insured Person	Plan Type	\$	Company		Plan	Policy No	Premium	Sum Assure/ Insured	Risk Date	Risk Expir Date	y Pre	mium erm	Policy Term	Premiu Frequen	Policy Cy Type	Documents		
1	Non NJ	<i>‡</i> h I	Group Gratuity		CI Prudent e Insurance	tial Gro	atuity	42537	3463	24572478	01-01-1984	31-12-20	26 4	13	43	Monthly	Live	N/A		
2	Non NJ I	<i>‡</i>	Health	H G In	74.77						Premiun	n Calen	dar - 2	014						
		1		Lt	Sr No Pol	icy No		nsurance Company	Risk Date	Insured P	erson	Plan		Pre	mium/Po Term	-	Premium requency	Due/Renewa Date	Premiur	n
		ļ	Personal	IC G								JANUAR	Y							
3	Non NJ	r r	Accident					f India 14-01-1998 A LIC The E Assurance					25			5/25 Yearly		14-01-2014	767	6
	-	ļ		Δν	Total	Total 7676											6			
4	Non NJ	N N	Endowmer	nt Inc								FEBRUA								
				-							No Prei	nium in ti	is mont	th						
					Total			f												0 !
												Curre	nt Risk	Cove	rage Re	port as o	n 08-05-2	014		
					2 003		ICICI			Insurance Ty	/ре		Live Po	licies		Ris	k Coverage	(Sum Assured)		Premium Amount
					3 003		ICICI													
							, ICICI	1 L	ife Insurance				<u>3</u>						27,00,001	24,073.00
					4 003		Insur	a 2 H	ealth Insurance				0						0	0.00
					5 700		Kotal Insur	1	ersonal Accident	Insurance			0						0	0.00
					Total		mou	- "	otor Insurance				1						50,000	771.00
					Total			Total	and modified				4						27,50,001	24,844.00
								Jeet											,,	-,
					Total			-	ife Insurance				6						82,00,001	75,506.00
					iotai				ealth Insurance				1						19,00,000	23,574.00
								3 P	ersonal Accident	Insurance			0						0	0.00
								4 IV	lotor insurance				U						U	U.UU
				•				5 C	ther Insurance				0						0	0.00
								Total					0						0	0.00

PMS



Under PMS you can access the **PMS Valuation Report** & **Transaction Report**, showing investment & valuation details of investment in NJ PMS



Physical Assets & Other Products



You can also add/edit your transactions/ investements in Physical Assets/ Private Equity & Debt, for which you can see the consolidated Networth & Performance under Asset Classes...

- Real Estate
- Bullion
- Private Equity
- Private Debt



Admin





- Manage your Password settings
- Manage NJ Subscriptions
- Check product information related to
 - > Upcoming MF Dividends,
 - > Latest Mutual Fund NFO,
 - > New Real Estate Projects
- Download Pre-printed Transaction Slips
- Check your Risk Profile

Admin



	Transaction Slip				
Transaction Type :	Additional Purchase				
* Investor Name :	ALL				
* AMC :	Select				
* Scheme :	Select	▼			
* Folio No :	Select				
Unit Holder	Applicant	PAN			
First:					
Second :	Select				
Third :	Cabort				
Amount in Figures :	Subscription Utility				A
Amount in words :	Filter 🖊				
Cheque No :	Filter				
Dated :					
Drawn on :	With the use of this Utility You can subscribe the	e available Publications / Auto Reports			
Branch :	Subscriptions would be sent on the registered N	leil ID	avaan@niindiainvaat aa		
	Subscriptions would be sent on the registered N	lali ID n	aveen@njindiainvest.co	m	
	Subscribe: • Publications • Auto Re	ports			
	Master				
	waster		< < Previous	Page 1 Of 1	Next >>
	Subscriptions	Frequency			Unsubscribe Select All
	1 Daily Market Report	Daily			
	2 Daily Performance Report	Daily			
	3 Fundz Watch	Quarterly			
	4 Performance Watch	Fortnightly			
	T OTOTIMATOO TYGOT	1 Ordington			
		Save Cancel			

Client Desk Mobile App



In this world of Smart Phones, access your account On the Go !!!

Download the NJ Client Desk App & NJ Trading Account App

from respective App store..



Available on Android, Blackberry & iOS.

You can also login the m-site by simply typing www.njwealth.in from your mobile web browser

NJ Client Desk Mobile App



What it Offers* ..

1) Mutual Funds..

- > Consolidated Networth
- > Scheme Type wise Vaulation
- > Scheme wise Valuation
- > Recent Purchase
- > Recent Redemptions
- > Profit & Loss Report

2) Insurance...

- > Consolidated Insurance
- > Policy Details
- > Premium Reminder



^{*} Only currently offered features are listed. We are adding new/ other product related reports on ongoing basis

NJ Trading Account Mobile App



What it Offers* ..

- 1) Make Transactions (safely & securely)
 - > Purchase
 - > Additional Purchase
 - > Redemptions
 - > SIP
 - > STP
 - > Switch
- 2) Reports & Utilities
 - > Transaction Report
 - > Manage Password



^{*} Only currently offered features are listed. We are adding new features on ongoing basis

Thank You.. For feedback & suggestions, you can email to

feedback@njgroup.in

with E-Mail subject as Feedback : Client Desk

